## **SIRIUS**

## SIRIUS 1200 - CC GROUND RECESS


LINEAR LIGHT

LAST UPDATE: 03-03-2025





SIRIUS a brand new linear light family features various mounting application types including in–ground walk over, wall mounted, ceiling mounted, suspension and even permanently submersion stage. SIRIUS utilized the latest LED technology from world renowned manufactures with the choices of multiple light distributions. It offered narrow beam, medium beam, wide beam, asymmetric wall washer, wash glazing, bi–symmetric and much more. Thanks to a screw–less, clear and clean–cut design SIRIUS can be installed in most application where a decent architectural expression is required. Diversity types of connecting accessory is available for this linear light family.



#### **Technical Data**



Lamp: LED 25° Beam: CCT: 2700 K CRI: CRI >80 SDCM: SDCM = 3Lamp Lumen: 3800 lm Luminaire Lumen : 2580 lm Lamp Wattage: 30 W Luminaire Wattage: 33 W 78 lm/W Efficacy:

Lumen Maintenance L80B10 >108,000 h

50°C

Controller: DIM 1-10V

Ambient Temperature :

Input Voltage: 220–240Vac 50/60Hz

Net Weight: 5.60 kg.



Icon definition

online@unilamp.co.th

www.unilamp.co.th

## **SIRIUS**

### SIRIUS 1200 - CC GROUND RECESS

LINEAR LIGHT

LAST UPDATE: 03-03-2025



#### Specification

IEC Standard IEC 60598-1 General Requirement

IEC 60598-2-13 Ground Recessed Luminaires

Protection IP67 Class I

IK Rating Protection against mechanical impact IK10 on body and optical part.

Luminaires Body Housing Extruded aluminum S6063 alloy body with low copper content.

Luminaire withstands a maximum static load of 1000 kg.

Coating Process Nano ceramic surface conversion, resistant to corrosive environment. Luminiare primarily coated with epoxy resin and top coated

with UV stabilized polyester powder and cured in digital temperature controlled chamber at 200°C.

Diffuser Impact resistant safety tempered glass cover. Able to withstand the temperature up to 250°C. Glass flushes to the front cover, no

accumulation of dust and water.

Lens Molded PC lens from renowned manufacturers in various light distribution patterns.

Gasket Post-cured treated silicone gasket. Temperature and weather resistant. Working temperature -40°C to +200°C.

External Screws are in stainless steel with protection grease.

Cable Entry Cable entry protected by M2O cable gland. To be used with HO5RN-F/ HO7RN-F cable with 7–13mm. diameter.

Led High efficiency LED module utilized chips from world renowned manufacturer. Assembled on MCPCB and mounted on to heat

conductive material.

Driver High quality Dimmable Driver (1–10V) in constant current. Conform to applicable safety standards and electromagnetic compatibility.

Internal Wire Tinned copper conductor with silicone insulated internal wire. IMQ approved. Working temperature -40°C to +180°C.

Terminal Block Terminal block in GFR PA6.6 for cable with cross section up to 2.5 sqmm. VDE approved.

Class1 luminaire provided with the earth connection.

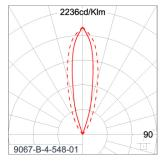
Pre-Wire Cable Pre-wired with 5-core cable for power (3x1 sqmm.) and dimming signal (2x0.35 sqmm.).

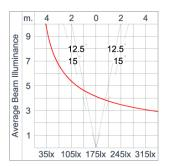
Equipped with anti-humidity kit.

Caution Installation work has to be carried on according to the enclosed installation manual.

Color Black 01

#### **Light Distribution**





# **SIRIUS**

### SIRIUS 1200 - CC GROUND RECESS

LINEAR LIGHT

LAST UPDATE: 03-03-2025




#### Accessories




Ordering Code: AUN-CON-0011-00 IP68 connection device, cable diameter 7.1-13mm, 1-10V or DALI



Ordering Code:
AUN-CON-0012-00
IP68 connection device 5
pole, cable diameter
7.1-13mm, with distribution
block , 1-10V or DALI



Ordering Code: AUN-SOF-0025-00 Softening filter, LED, pre-assembly from factory



Ordering Code: AUN-GSH-0011-00 Honeycomb louver, LED, pre-assembly from factory



Ordering Code: AUN-RCH-0010-01 Recessed installation housing