BICEPS

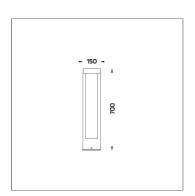
BOLLARD



LAST UPDATE: 18-06-2024



BICEPS is a light tower and bollard designed for architectural spaces with functional low glare light output. It is generally installed in walkways, parks, commercial areas and open spaces to illuminate the areas and give direction to people. It is designed and built for a high power COB LED utilizing top performance vacuum metalized reflector. It generates an even symmetrical downward light distribution and emits no upward light in accordance to light pollution regulation. Manufactured in impact resistant welded aluminium structure and maximized thermal management through integrated heat sink. Available in six colors and coated with Nano Ceramic film and super durable polyester powder. BICEPS is a bold statement to a modern landscape. The new addition to BICEPS series. The new BICEPS pole light with asymmetric light distributions enables a wider installation spacing without compromising the visual comfort. The light column is available with single sided or double-sided light emission. The single sided configuration produces minimal amount of back lighting for comfortable glare free light installations. The minimized amount of up light makes BICEPS asymmetric suitable for sensitive lighting projects.



Technical Data



Ordering Code : 7179-0-3-870-XX

Lamp: LED CCT: 4000 K CRI: CRI >80 SDCM: SDCM = 3Lamp Lumen: 950 lm Luminaire Lumen : 850 lm Lamp Wattage: 10 W Luminaire Wattage: 10 W Efficacy: 85 lm/W Ambient Temperature : 50°C

Lumen Maintenance L70B50 >40,000 h

Controller: On-Off [AC LED]

Input Voltage: 220-240Vac 50/60Hz

Net Weight: 5.90 kg.

XXXX-**X**-**X**-**XX**-**XX** | C | E

Ordering code guide

A C

A Product Code

B Reflector

C Electrical Component

D Lamp

) Lamp Color

IK BODY

Icon definition

online@unilamp.co.th

www.unilamp.co.th

BICEPS

BOLLARD

4 Unilamp

LAST UPDATE: 18-06-2024

Specification

External Screws

IEC Standard IEC 60598-1 General Requirement

IEC 60598-2-1 Fixed Luminaires

Protection IP66 Class I

IK Rating Protection against mechanical impact IK10 on body.

Luminaires Body Housing Extruded aluminum S6063 alloy body with low copper content.

High-pressure die cast aluminum alloy body and components.

Coating Process Nano Ceramic surface conversion, resistant to corrosive environment. Luminiare primarily coated with epoxy resin and top coated

with UV stabilized polyester powder and cured in digital temperature controlled chamber at 200°C.

Diffuser Impact resistant safety tempered glass cover. Able to withstand the temperature up to 250°C.

Gasket Weather resistant silicone gasket. Working temperature -40°C to +200°C.

Cable Entry Cable entry protected by M12 cable gland. To be used with HO5RN-F/ HO7RN-F cable with 4-7mm. diameter.

External screws are in stainless steel with protection grease.

Led High quality AC LED module. Conform to safety standard and electromagnetic compatibility standard.

Internal Wire Tinned copper conductor with silicone insulated internal wire. IMQ approved. Working temperature -40°C to +180°C.

Terminal Block Terminal block in GFR PA6.6 for cable with cross section up to 2.5 sqmm. VDE approved.

Class1 luminaire provided with the earth connection.

Pre-Wire Cable Pre-wired with 3x0.75 sqmm. HO5RN-F neoprene cable. IMQ approved.

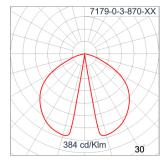
Equipped with anti-humidity kit.

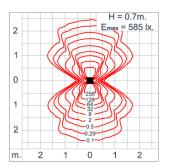
Caution Installation work has to be carried on according to the enclosed installation manual.

Color



Light Distribution





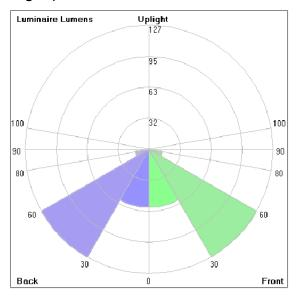
BICEPS

BOLLARD



LAST UPDATE: 18-06-2024

Bug Report



Lum. Classification System (LCS)				
LCS	Zone	%Lumens	%Lamp	%Lum
FL	[0-30]	59.0	6.2	14.8
FM	[30-60]	126.4	13.3	31.6
FH	[60-80]	13.5	1.4	3.4
FVH	[80-90]	0.2	0.0	0.1
BL	[0-30]	59.0	6.2	14.8
ВМ	[30-60]	126.5	13.3	31.7
ВН	[60-80]	13.9	1.5	3.5
BVH	[80-90]	0.2	0.0	0.1
UL	[90-100]	< 0.05	0.0	0.0
UH	[100-180]	0.7	0.1	0.2
Total		399.4	42.0	100.0
BUG Rating		BO-U1-GO		

BICEPS

BOLLARD

⊕ Unilamp

LAST UPDATE: 18-06-2024

Accessories



Ordering Code: AUN-CON-0009-00 IP68 connection device, cable diameter 5-9.5mm, On-Off



Ordering Code: AUN-CON-0010-00 IP68 connection device 3 pole, cable diameter 5-9.5mm, with distribution block



Ordering Code: AUN-CON-0013-00 IP68 connection device, cable diameter 7-11.5mm, On-Off



Ordering Code: AUN-ACB-0002-00 Anchor bolt kit, bollard