PLUTO

PLUTO RAMP

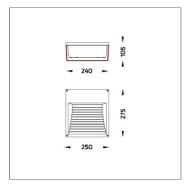
WALL RECESSED LIGHT



LAST UPDATE: 07-04-2025



Wall recessed fixtures PLUTO is available with LED light source in 2700K, 3000K or 4000K as well as with HID and compact fluorescent lamps. PLUTO-RAMP with its glare free downward light distribution is a perfect fitting for pathway or stair case illumination. PLUTO-Flat is assembled with a unique white ceramic-coated tempered glass and it illuminates not only the ground surface but also its surroundings. The slim-recess housing enables it to be installed in thin wall applications.

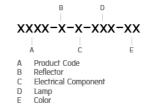


Technical Data



6015-0-3-897-XX
LED
3000 K
CRI >80
SDCM = 3
2680 lm
1220 lm
25 W
26 W
46 lm/W
45°C
L70B10 >66,000 h
On-Off
220-240Vac 50/60Hz
3.20 kg.

Ordering code guide



Icon definition

Unilamp Co., Ltd. 461 Ramintra Road, Kannayao, Bangkok 10230 Thailand Tel : +66[0]2 943 2420-1, +66[0]2 946 4170-1 Fax : +66[0]2 943 2419 online@unilamp.co.th www.unilamp.co.th

PLUTO

PLUTO RAMP

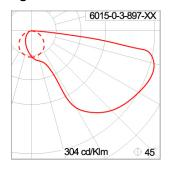
WALL RECESSED LIGHT

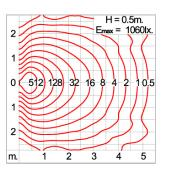
LAST UPDATE: 07-04-2025

Specification

IEC Standard	IEC 60598-1 General Requirement
	IEC 60598-2-2 Recessed Luminaires
Protection	IP65 Class I
IK Rating	Protection against mechanical impact IKO9 on body and IKO7 optical part.
Luminaires Body Housing	High-pressure die cast aluminum alloy body and components.
	Wall recessed housing made of GFR polymer.
Coating Process	Nano Ceramic surface conversion, resistant to corrosive environment. Luminiare primarily coated with epoxy resin and top coated with UV stabilized polyester powder and cured in digital temperature controlled chamber at 200°C.
Diffuser	Impact resistant safety tempered glass cover. Able to withstand the temperature up to 250°C.
Gasket	Weather resistant silicone gasket. Working temperature -40°C to +200°C.
External Screws	External screws are in stainless steel with protection grease.
Cable Entry	Cable entry protected by weather proof grommet. To be used with HO5RN-F/ HO7RN-F cable with 5-10mm. diameter.
Led	High efficiency LED module utilized chips from world renowned manufacturer. Assembled on MCPCB and mounted on to heat conductive material.
Driver	High quality constant current LED driver. Conform to safety standard and electromagnetic compatibility standard.
Internal Wire	Tinned copper conductor with silicone insulated internal wire. IMQ approved. Working temperature -40°C to +180°C.
Terminal Block	Terminal block in GFR PA6.6 for cable with cross section up to 2.5 sqmm. VDE approved.
	Class1 luminaire provided with the earth connection.
Caution	Installation work has to be carried on according to the enclosed installation manual.
Color	Black 01 Graphite 02 Dark Grey 03 Aluminum Silver 04 White 06

Light Distribution





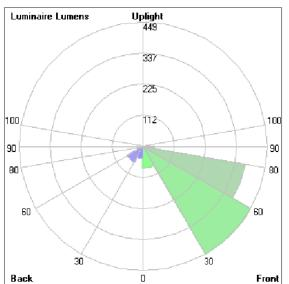
PLUTO

PLUTO RAMP

WALL RECESSED LIGHT

LAST UPDATE: 07-04-2025

Bug Report



LCS	Zone	%Lumens	%Lamp	%Lum
FL	[0-30]	78.4	2.9	7.3
FM	[30-60]	449.4	16.8	41.9
FH	[60-80]	373.2	13.9	34.8
FVH	[80-90]	39.8	1.5	3.7
BL	[0-30]	44.5	1.7	4.1
BM	[30-60]	65.0	2.4	6.1
BH	[60-80]	19.8	0.7	1.9
BVH	[80-90]	1.8	0.1	0.2
UL	[90-100]	0.1	0.0	0.0
UH	[100-180]	0.2	0.0	0.0
Total		1072.2	40.0	100.0

*Due to the constancy of product development, we reserve the right to alter all specification without prior notice.