PLUTO

PLUTO RAMP

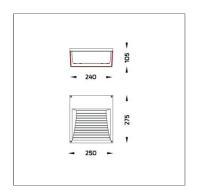
WALL RECESSED LIGHT



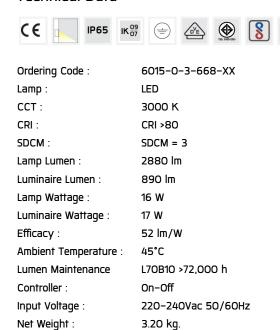
LAST UPDATE: 07-04-2025



Wall recessed fixtures PLUTO is available with LED light source in 2700K, 3000K or 4000K as well as with HID and compact fluorescent lamps. PLUTO-RAMP with its glare free downward light distribution is a perfect fitting for pathway or stair case illumination. PLUTO-Flat is assembled with a unique white ceramic-coated tempered glass and it illuminates not only the ground surface but also its surroundings. The slim-recess housing enables it to be installed in thin wall applications.



Technical Data



IK BODY

Icon definition



PLUTO RAMP

WALL RECESSED LIGHT



LAST UPDATE: 07-04-2025

Specification

IEC Standard IEC 60598-1 General Requirement

IEC 60598-2-2 Recessed Luminaires

Protection IP65 Class I

Protection against mechanical impact IKO9 on body and IKO7 optical part. IK Rating

High-pressure die cast aluminum alloy body and components. Luminaires Body Housing

Wall recessed housing made of GFR polymer.

Coating Process Nano Ceramic surface conversion, resistant to corrosive environment. Luminiare primarily coated with epoxy resin and top coated

with UV stabilized polyester powder and cured in digital temperature controlled chamber at 200°C.

Diffuser Impact resistant safety tempered glass cover. Able to withstand the temperature up to 250°C.

Gasket Weather resistant silicone gasket. Working temperature -40°C to +200°C.

External Screws External screws are in stainless steel with protection grease.

Cable entry protected by weather proof grommet. To be used with HO5RN-F/ HO7RN-F cable with 5-10mm. diameter. Cable Entry Led

High efficiency LED module utilized chips from world renowned manufacturer. Assembled on MCPCB and mounted on to heat

conductive material.

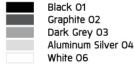
High quality constant current LED driver. Conform to safety standard and electromagnetic compatibility standard. Driver Internal Wire Tinned copper conductor with silicone insulated internal wire. IMQ approved. Working temperature -40°C to +180°C.

Terminal Block Terminal block in GFR PA6.6 for cable with cross section up to 2.5 sqmm. VDE approved.

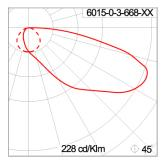
Class1 luminaire provided with the earth connection.

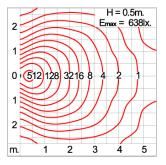
Installation work has to be carried on according to the enclosed installation manual. Caution

Color



Light Distribution





PLUTO

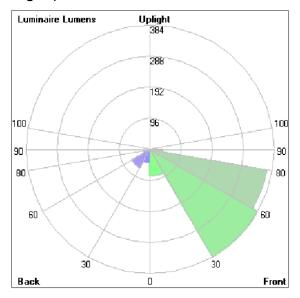
PLUTO RAMP

WALL RECESSED LIGHT



LAST UPDATE: 07-04-2025

Bug Report



Lum. Classification System (LCS)				
LCS	Zone	%Lumens	%Lamp	%Lum
FL	[0-30]	81.8	2.8	8.2
FM	[30-60]	383.5	13.3	38.3
FH	[60-80]	365.5	12.7	36.5
FVH	[80-90]	40.9	1.4	4.1
BL	[0-30]	42.8	1.5	4.3
ВМ	[30-60]	64.4	2.2	6.4
ВН	[60-80]	20.4	0.7	2.0
BVH	[80-90]	2.2	0.1	0.2
UL	[90-100]	0.2	0.0	0.0
UH	[100-180]	0.2	0.0	0.0
Total		1001.9	34.7	100.0
BUG Rating		BO-U1-G1		