## **SKUNA**

### **MEDIUM SKUNA**

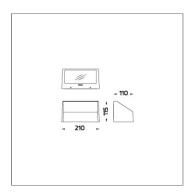
WALL SURFACE LIGHT



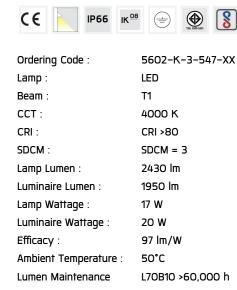
LAST UPDATE: 02-06-2025



A new compact bollard and wall luminaire family featuring robust aluminium housing with various type of light distribution. SKUNA utilized LED modules from renowned manufacturer with high precision optical lenses which offer narrow beam, medium beam, wide beam, forward throw and side throw light distribution. Featuring screw-less design housing made from copper free LM6 die-cast aluminium and S6063 extruded aluminium with Nano-Ceramic protection film for superior corrosion resistance. SKUNA is perfect for residential area as well as community-scale blocks.



#### Technical Data



Controller: On-Off

Input Voltage: 220–240Vac 50/60Hz

Net Weight: 2.00 kg.



Icon definition

online@unilamp.co.th www.unilamp.co.th



#### MEDIUM SKUNA

WALL SURFACE LIGHT



LAST UPDATE: 02-06-2025

#### Specification

IEC Standard IEC 60598-1 General Requirement

IEC 60598-2-1 Fixed Luminaires

Protection IP66 Class I

IK Rating Protection against mechanical impact IK08 on body.

Luminaires Body Housing High-pressure die cast aluminum alloy body and components.

Coating Process Nano ceramic surface conversion, resistant to corrosive environment. Luminiare primarily coated with epoxy resin and top coated

with UV stabilized polyester powder and cured in digital temperature controlled chamber at 200°C.

Diffuser Impact resistant safety tempered glass cover. Able to withstand the temperature up to 250°C.

Lens Molded PC lens from renowned manufacturers in various light distribution patterns.

Gasket Post-cured treated silicone gasket. Temperature and weather resistant. Working temperature -40°C to +200°C.

External Screws External screws are in stainless steel with protection grease.

Cable Entry Cable entry protected by weather proof grommet. To be used with HO5RN-F/ HO7RN-F cable with 6-13mm. diameter.

Led High efficiency LED module utilized chips from world renowned manufacturer. Assembled on MCPCB and mounted on to heat

conductive material.

Driver High quality constant current LED driver. Conform to safety standard and electromagnetic compatibility standard.

Internal Wire Tinned copper conductor with silicone insulated internal wire. IMQ approved. Working temperature -40°C to +180°C.

Terminal Block Terminal block in GFR PA6.6 for cable with cross section up to 2.5 sqmm. VDE approved.

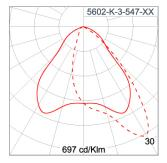
Class1 luminaire provided with the earth connection.

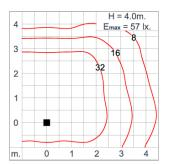
Caution Installation work has to be carried on according to the enclosed installation manual.

Color



## Light Distribution





# **SKUNA**

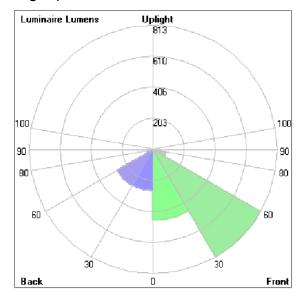
## **MEDIUM SKUNA**

WALL SURFACE LIGHT



LAST UPDATE: 02-06-2025

## **Bug Report**



Lum. Classification System [LCS]				
LCS	Zone	%Lumens	%Lamp	%Lum
FL	[0-30]	463.3	19.1	23.8
FM	[30-60]	812.8	33.4	41.7
FH	[60-80]	85.8	3.5	4.4
FVH	[80-90]	5.0	0.2	0.3
BL	[0-30]	268.6	11.1	13.8
ВМ	[30-60]	272.7	11.2	14.0
ВН	[60-80]	39.0	1.6	2.0
BVH	[80-90]	0.5	0.0	0.0
UL	[90-100]	0.4	0.0	0.0
UH	[100-180]	0.7	0.0	0.0
Total		1948.8	80.1	100.0
BUG Ratii	ng	B1-U1-G0		