#### MAXI CORE - DOWN

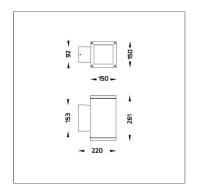
WALL SURFACE LIGHT



LAST UPDATE: 03-09-2025



Characterized by clean and clear-cut lines CORE is a family of square wall light, ceiling light, bollard and pole lights. CORE is available in two sizes and equipped with COB LED/ High Power LED in three color temperatures with exceptional color consistency. It is also available in HID version as well as with E27 holder for Led Retrofit lamps. The computer-aided-design of the parabolic reflector provides a quality light distribution. The housing is dust and water protected through the extensive engineering design and testing. CORE is recommended to illuminate columns, facades, walkways, parks and various architectural design works. The pole lights give a great level of downward light with symmetric wide beam, asymmetric forward throw or side throw light distributions.



# Ordering code guide

XXXX-X-X-XXX-XX

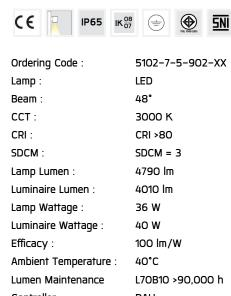
A C E

A Product Code
B Reflector
C Electrical Component
D Lamp
E Color

IK BODY OPTIC

Icon definition

#### **Technical Data**



Controller : DALI

Input Voltage: 220–240Vac 50/60Hz

Net Weight: 4.40 kg.

#### MAXI CORE - DOWN

WALL SURFACE LIGHT



LAST UPDATE: 03-09-2025

#### Specification

IEC Standard IEC 60598-1 General Requirement

IEC 60598-2-1 Fixed Luminaires

Protection IP65 Class I

IK Rating Protection against mechanical impact IK08 on body and IK07 optical part.

Luminaires Body Housing High-pressure die cast aluminum alloy body and components.

Extruded aluminum S6063 alloy body with low copper content.

Coating Process Nano Ceramic surface conversion, resistant to corrosive environment. Luminiare primarily coated with epoxy resin and top coated

with UV stabilized polyester powder and cured in digital temperature controlled chamber at 200°C.

Diffuser Impact resistant safety tempered glass cover. Able to withstand the temperature up to 250°C.

Reflector High performance metallized reflector.

Gasket Post-cured treated silicone gasket. Temperature and weather resistant. Working temperature -40°C to +200°C.

External Screws External screws are in stainless steel with protection grease.

Cable Entry

Cable entry protected by weather proof grommet. To be used with HO5RN-F/ HO7RN-F cable with 6-13mm. diameter.

Led

High efficiency LED module in COB technology. Assembled on MCPCB and mounted on to heat conductive material.

Driver

High quality DALI Driver in constant current. Conform to applicable safety standards and electromagnetic compatibility.

Internal Wire

Tinned copper conductor with silicone insulated internal wire. IMQ approved. Working temperature -40°C to +180°C.

Terminal Block Terminal block in GFR PA6.6 for cable with cross section up to 2.5 sqmm. VDE approved.

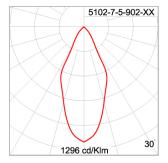
Class1 luminaire provided with the earth connection.

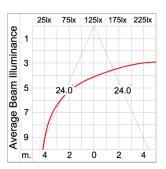
Caution Installation work has to be carried on according to the enclosed installation manual.

Color



#### **Light Distribution**





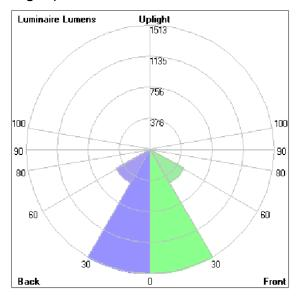
#### MAXI CORE - DOWN

WALL SURFACE LIGHT



LAST UPDATE: 03-09-2025

#### **Bug Report**



Lum. Classification System [LCS]				
LCS	Zone	%Lumens	%Lamp	%Lum
FL	[0-30]	1513.0	31.6	37.8
FM	[30-60]	470.1	9.8	11.7
FH	[60-80]	20.0	0.4	0.5
FVH	[80-90]	0.6	0.0	0.0
BL	[0-30]	1513.0	31.6	37.8
ВМ	[30-60]	470.1	9.8	11.7
BH	[60-80]	20.0	0.4	0.5
BVH	[80-90]	0.6	0.0	0.0
UL	[90-100]	0.0	0.0	0.0
UH	[100-180]	0.0	0.0	0.0
Total		4007.4	83.6	100.0
BUG Rating		B3-U0-G0		

online@unilamp.co.th

www.unilamp.co.th

#### MAXI CORE - DOWN

WALL SURFACE LIGHT



LAST UPDATE: 03-09-2025

#### Accessories



Ordering Code: AUN-GHS-0025-00 Glare shield ring, COB